## MONTHLY MEMBERSHIP PROGRESS REPORT

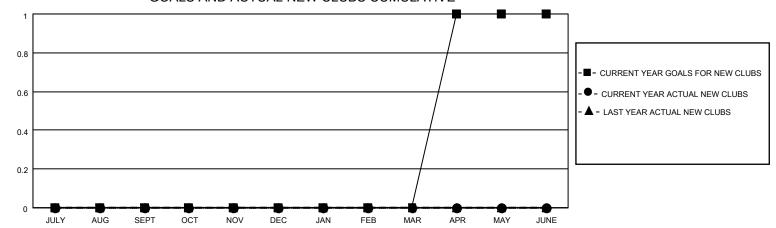
**LOCATION PRINCE EDWARD ISLAND** 

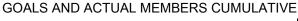
District N 1

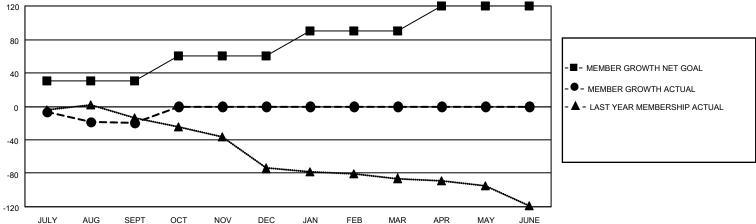
Results as of: 9/30/2022

Clubs				Members			
RESULTS FOR 2022-2023				RESULTS FOR 2022-2023			
QUARTER	NEW CLUB GOAL	NEW CLUBS	DROPPED CLUBS	QUARTER MEME	BER GROWTH NET GOAL	MEMBER GROWTH ACTUAL	DROPPED MEMBERS ACTUAL (including transfers)
JULY/AUG/SEPT	0	0	1	JULY/AUG/SEPT	30	11	27
OCT/NOV/DEC	0	0	0	OCT/NOV/DEC	30	0	0
JAN/FEB/MAR	0	0	0	JAN/FEB/MAR	30	0	0
APR/MAY/JUNE	1	0	0	APR/MAY/JUNE	30	0	0

## GOALS AND ACTUAL NEW CLUBS CUMULATIVE







DROPPED CLUBS: 1		5 CLUBS OF 78 ADDED 1 OR	GENDER DISTRIBUTION		
		MORE NEW MEMBERS	MALE 1,148 (72.98%)		
			FEMALE	424 (26.95%)	
DROPPED MEMBERS			NON BINARY	0 (0.00%)	
<u> </u>			PREFER NOT TO ANSWER	1 (0.06%)	
DECEASED	6			,	
CLUB CANCELLED	0	CLICK HERE FOR CUMULATIVE	TOTAL FAMILY UNIT MEMBERS	264	
OTHER	21	MEMBERSHIP DATA			
TOTAL	27		FAMILY MEMBERS PAYING HAL	F DUES 135	